

2021 Q2

Crypto Fund Quarterly Report





Table of Contents

Introduction	3
Chapter 1: Crypto Fund Industry Overview	4
Chapter 2: Crypto Fund Performance Data and Metrics	11
Chapter 3: Crypto Fund Survey Results	17
About the Report	26



Introduction

Crypto Fund Quarterly Report Q2 2021

Purpose

Crypto Fund Research's quarterly crypto fund reports provide a snapshot of the industry at quarter's end, as well as a detailed look at industry trends across time. We hope the quantitative data and related insights provided by these reports play a positive role in continuing to improve the crypto fund industry's transparency and provide useful metrics for crypto funds and other participants to benchmark their growth, operations, and best-practices.

In the interest of providing the broadest possible coverage, the report covers crypto hedge funds, venture funds, hybrid funds, private equity funds, fund of funds, and passive funds. Where not otherwise noted, the term "crypto fund" is used in a manner inclusive of this wide variety of fund types.

Market Overview

As of the end of Q2, 2021 there were more than 840 crypto funds across the globe with primary offices in more than 80 countries. The pace of new fund launches began to accelerate in Q1. This trend continued during Q2 as new fund launches outpaced fund closures for the fourth straight quarter.

Though crypto funds returns were down 9% on average during the second quarter, they significantly outperformed Bitcoin which was down nearly 40% in Q2. In fact, 87% of crypto funds outperformed Bitcoin in Q2 even while only one third of funds netted positive returns.

In the News

The Bad

 Thodex, a Turkish cryptocurrency exchange <u>reported</u> its boss fled Turkey and took nearly \$2 billion in investor funds.

The Good

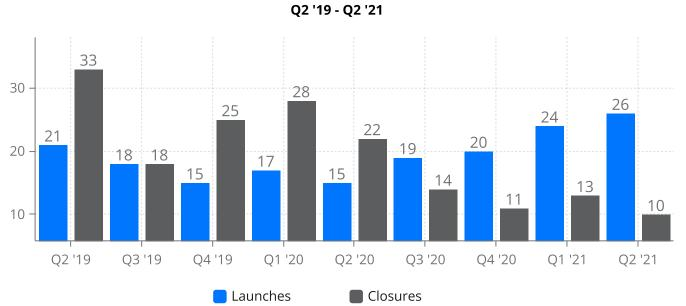
- Andreessen Horowitz launched a \$2.2 billion crypto fund
- JP Morgan is believed to be <u>launching</u> a Bitcoin fund for its wealthy clients
- Grayscale <u>announced</u> plans to convert its multi-billion dollar GBTC fund into an ETF





For the fourth consecutive quarter, the number of new crypto fund launches exceeded the number of funds closing down. We expect this trend to continue as long as prices in cryptocurrencies remain strong. In fact, despite rocky market conditions in Q2, new funds continued to launch at a pace not seen since 2018.

Crypto Fund Launches vs. Closures





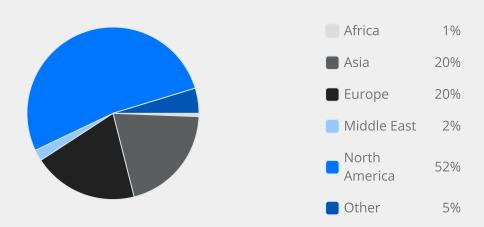
Just over half of all crypto funds are based in North America - most in the US. Europe and Asia are each home to around 20% of funds.

However, it's important to note that crypto funds tend to be more likely to have "distributed" workforces than traditional funds.

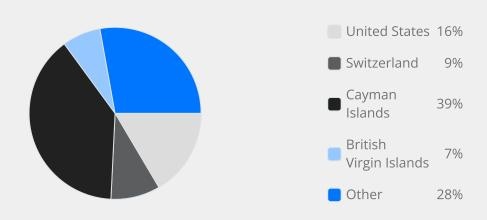
A 2020 <u>survey of crypto</u> <u>funds</u> by Crypto Fund Research found that rather than maintaining one or more physical offices, 43% of funds do not rely on a physical office and instead have employees working from home or other locations around the world.

While the majority of crypto funds have a primary office location in the US, less than 20% are

Crypto Funds by Continent Primary Office Q2 '21



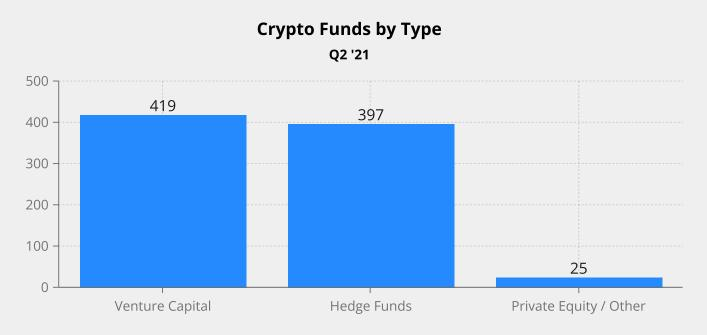
Crypto Funds by Legal Domicile Q2 '21



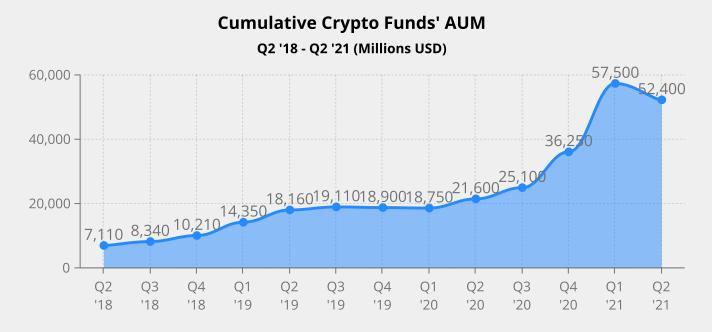
technically domiciled there (as a Delaware company, for example). For a variety of tax, legal, and regulatory reasons, the Cayman Islands and the British Virgin Islands are the predominant offshore legal domiciles for crypto funds. Together these offshore locales are the domicile for 46% of crypto funds. This is relatively consistent with studies of traditional hedge funds that have found about one third are domiciled offshore with only 20% domiciled in the US.



The majority of crypto funds can be broadly categorized as venture funds, followed closely by crypto hedge funds.



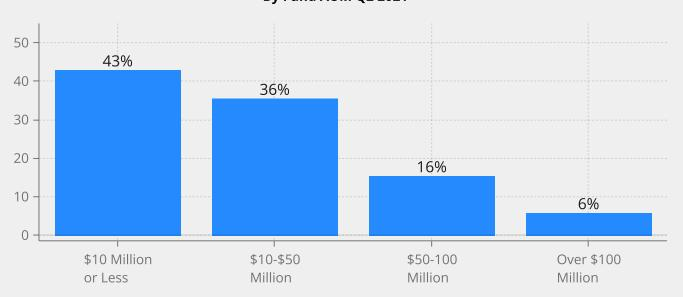
Crypto fund assets under management (AUM) dropped to \$52 billion in Q2, a drop of just over \$5 billion. This drop is the result of slightly negative fund flows and underperformance of some of the larger funds in Q2.





Though crypto fund AUM has continued to grow, assets remain highly concentrated in the hands of a couple dozen funds. However the recent trend has been one of growing size of crypto funds. This is primarily due to strong performance as well as attrition by some smaller funds.

Crypto Fund Asset Size By Fund AUM Q2 2021



\$52.40 Billion

Crypto Fund Research estimates that as of the end of Q2 2021, crypto funds collectively managed approximately \$52.4 billion. This includes crypto hedge funds, venture funds, and index funds and represents the highest ever level of assets under management for crypto funds.

39.0%

While most crypto funds remain relatively small., the proportion managing \$10 million or less continues to shrink as funds continue to attract new funds and grow their AUM through positive fund performance.



Crypto Fund Industry Overview (cont.)

Due to the variation in size and vintage between crypto funds, it can be useful to look at median figures for some key operational metrics as shown below:





Median Fund AUM

Crypto fund assets are quite top-heavy and highly concentrated in the hands of a couple dozen funds. In fact, a quarter of all assets are managed by the 5 largest crypto funds. 43% of crypto funds manage USD 10 million or less in crypto assets.





Median Number of Employees

Though some crypto funds have a dozen or more employees, most funds are relatively small. The median number of full-time employees in non-advisory roles is seven.



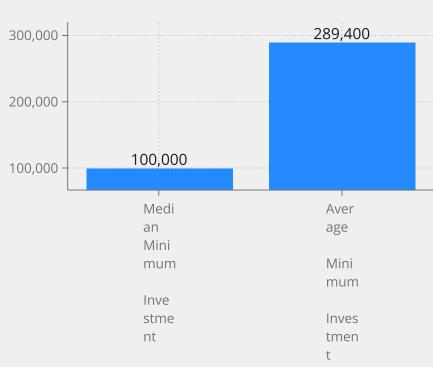


Median Number of Investments

Among crypto/blockchain-only venture funds, the median number of investments made since inception is 17. Most of these investments are early-stage investments and older vintage funds tend to have made a greater number of total investments.







24%

24% of crypto hedge funds have a minimum investment of \$500,000 USD or more

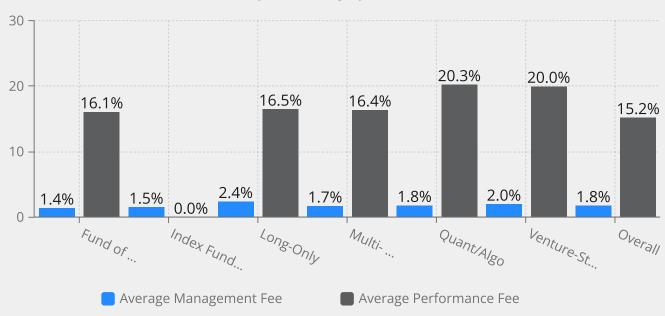
Minimum investments in crypto funds vary significantly across fund types. Crypto hedge funds and fund of funds typically have the highest minimum investment, while tokenized funds have low or non-existent minimums.

Туре	Median Min. Investment	Average Min. Investment
Fund of Funds	\$100,000	\$175,000
Hedge Fund	\$100,000	\$220,300
Index Fund	\$50,000	\$263,150
Investment Trust	\$37,500	\$37,500
Managed Account Platform	\$6,250	\$6,250
Mutual Fund Trust	\$1,000	\$1,000
Tokenized Fund	\$0	\$5,000
TOTAL	\$100,000	\$244,500



Crypto Fund Average Fees

By Fund Category Q2 '21



A 2% management fee and 20% incentive/performance fee (2/20) is the most common fee structure among crypto funds. However, the average fees across all funds tend to be lower and vary slightly between fund types. Index and other passive strategies often don't charge a performance fee, while funds with more active investment strategies tend to have higher performance fees (and sometimes lower management fees).

Fund Type	Average Perf. Fee	Average Mgmt. Fee
Fund of Funds	16.10%	1.41%
Index Fund / Tracker	0.00%	1.54%
Long-Only	16.54%	2.40%
Multi-Strategy/Other	16.39%	1.72%
Quantitative/Algorithmic	20.25%	1.81%
Venture-Style/ICOs	20.00%	2.00%
TOTAL	15.22%	1.78%



The <u>CFR Crypto Fund Index</u>, which measures the mean return, net of fees, of around 75 actively managed crypto funds, fell 9.4% in Q2 2021. Despite falling, crypto funds significantly outperformed Bitcoin which dropped by more than 40% in Q2.





-9.4%

The C<u>FR Crypto Fund Index</u> lost 9.42% in Q2, 2021. However, due to a very strong Q1, crypto funds have gained 74.4% through H1, 2021.

87.6%

Most crypto funds outperformed Bitcoin in Q2 overall with more than 87% outperforming. Crypto funds commonly outperform during volatile and downward trending markets.

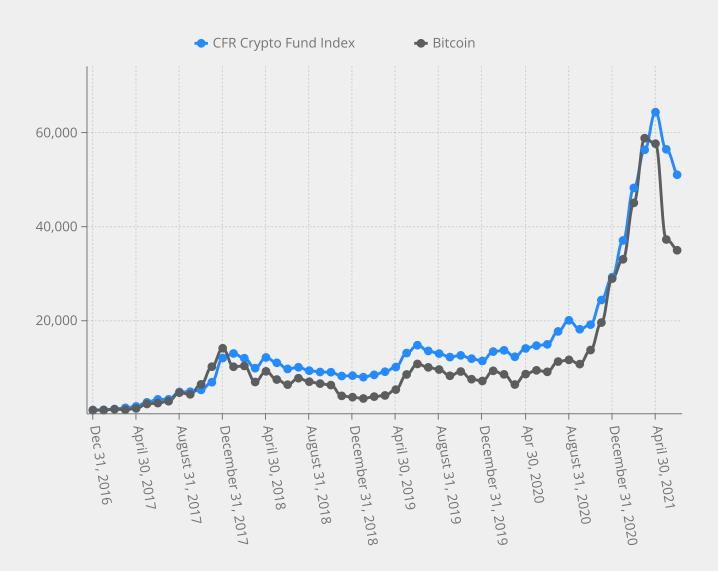
For the latest results from the CFR Crypto Fund Index please visit: https://cryptofundresearch.com/cfr-crypto-fund-index/



Between inception in January of 2017 and the end of Q2 2021, the CFR Crypto Fund Index, has returned 4758%. The gap between crypto funds and Bitcoin widened significantly in the second quarter of 2021 as crypto funds outperformed by more than 30%. Much of the index's historical outperformance has occurred during bearish market conditions like Q2.

CFR Crypto Fund Index vs. Bitcoin

December 31, 2016 - June 30, 2021

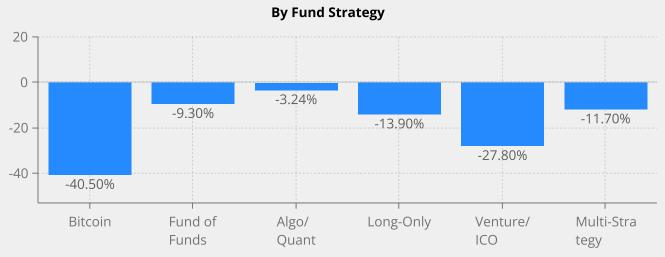


For more information on the CFR Crypto Fund Index, including methodology, monthly returns, and other performance metrics, please visit https://cryptofundresearch.com/cfr-crypto-fund-index/



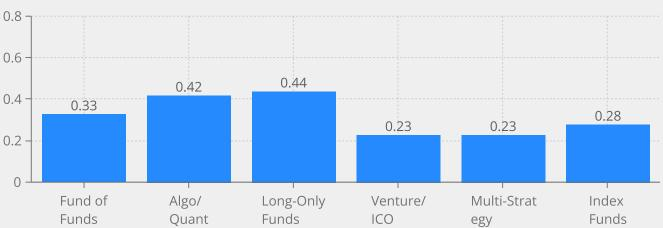
Q2 2021 was the first losing quarter for crypto funds since Q4 2019. Quantitative crypto funds were the top performing strategy in the quarter, followed by fund of funds and long-only funds. No fund style had positive performance in the quarter.





Beta is used in traditional finance to measure market based risk and, by using Bitcoin as a proxy for market returns, allows us to determine how much of a given fund strategy's returns could be simply due to market exposure to Bitcoin. Long-only crypto funds tend to have the highest beta, while multi-strategy funds tend to have the lowest.

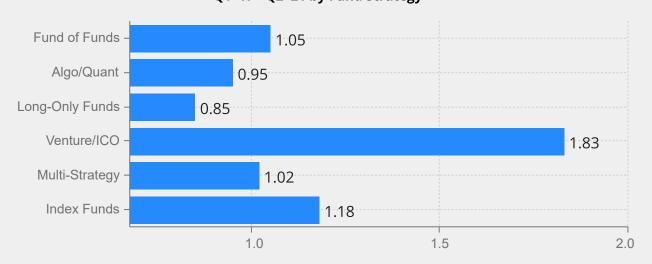






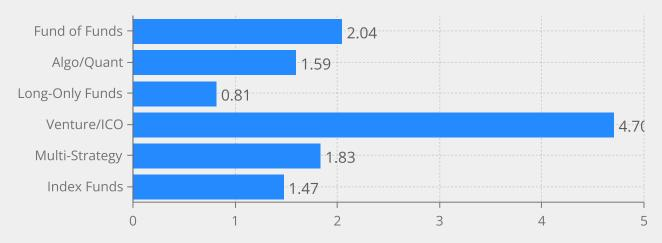
"Skew" captures the shape of the distribution of returns and can be defined as the extent to which returns vary from a normal distribution. Most crypto fund strategies demonstrate a positive skew, or a longer of fatter tail on the right. It's important to keep in mind that the accuracy of skew calculations depend on large quantities of return data, which are not necessarily available for most crypto funds.

Median Skew Across Fund Style Q1 '17 - Q2 '21 by Fund Strategy



Like skew, kurtosis is a measure of returns relative to a normal distribution. Kurtosis measures the size of extreme returns compared to a normal distribution of returns with a positive kurtosis captures the size of these extreme returns. The kurtosis of a normal distribution is 3.

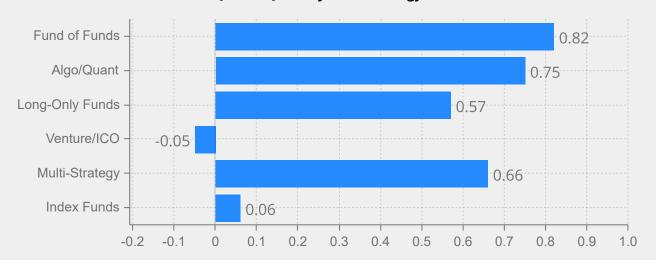
Median Kurtosis Across Fund Style Q1 '17 - Q3 '21 by Fund Strategy





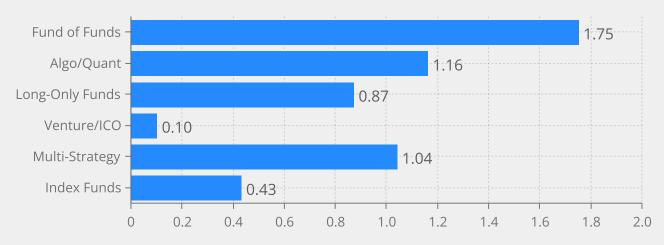
The Sharpe Ratio is a performance metric often used by investors to help them better understand the relationship between risk and returns of an investment. When comparing like investments, a higher Sharpe Ratio may indicate a better return relative to the amount of risk taken. Sharpe Ratio's can use either arithmetic or geometric returns. We use geometric returns in our calculation below.

Median Sharpe Ratio Across Fund Style Q1 '17 - Q2 '21 by Fund Strategy



Like the Sharpe Ratio, the Sortino Ratio helps investors understand the relationship between risk and returns of an investment. However, the Sortino Ratio focuses solely on the risk (standard deviation) or negative returns. By using only negative returns, the Sortino Ratio can help investors identify bad/downside risk, while ignoring good/upside risk.

Median Sortino Ratio Across Fund Style Q1 '17 - Q2 '21 by Fund Strategy





Q2 '21 Crypto Fund Research Performance Awards

Crypto Fund Research tracks the performance of more than 160 crypto funds - primarily crypto hedge funds, fund of funds, and hybrid funds. At the end of each quarter and year, we announce awards for the top performing funds in each period, net of fees.

Below are the Crypto Fund Research Performance Award winners for Q2, 2021:

Top Performing Crypto Funds Overall, Q2 2021








Top Performing Crypto Funds by Strategy, Q2 2021











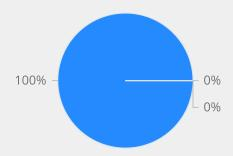
For additional award winners please visit: https://cryptofundresearch.com/crypto-fund-performance-awards/



Crypto Fund Survey

A recent survey of over 60 crypto funds was conducted to gauge investor sentiment and provide further insight into the crypto industry. The survey covers crypto venture funds, hedge funds, hybrid funds, index funds, and fund of funds and was conducted between July 12 and August 23, 2022. Full survey results here: https://cryptofundresearch.com/2021-crypto-fund-survey/

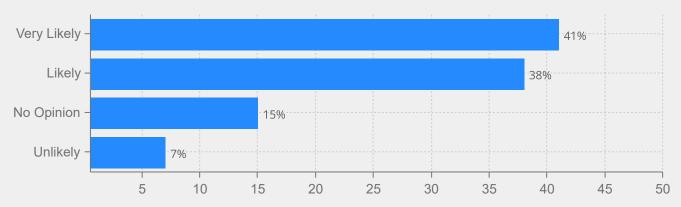




Crypto Fund assets under management (AUM) have continually grown since 2018 and recently approached \$60 billion. It may therefore come as no surprise that most crypto funds anticipate growing AUM in 2021. However, unlike in our 2020 survey where almost 10% of funds were unsure or did not expect to grow AUM, 100% of funds surveyed expected to grow AUM in 2021.

78% of crypto funds think its likely or very likely that Bitcoin will surpass its all-time-high price of approximately \$64,000 USD in the next 12 months (this is more than double the average price at the time of the survey). Crypto funds are significantly more bullish than in 2020 when about 60% thought Bitcoin would more than double over the following 12 months.

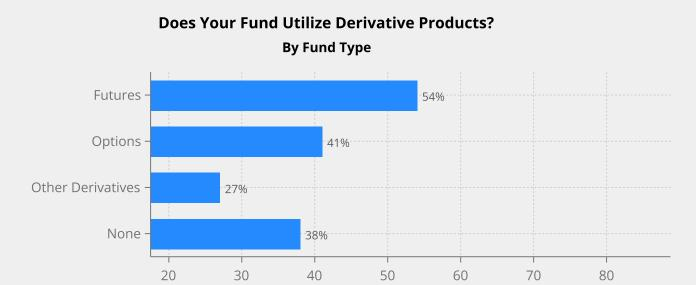
Will Bitcoin Reach ATH of \$64,000 by June 30, 2022? All Fund Types



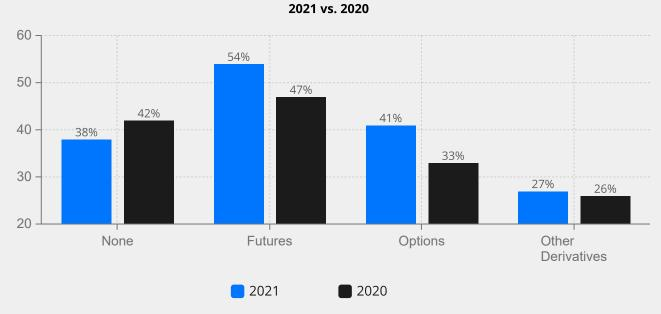


The majority of crypto hedge funds and hybrid funds use some sort of derivative product either for risk management, leveraged exposure, or other purpose. A little over three quarters of both crypto hedge funds and hybrid funds use derivatives, with hedge funds more likely to use futures and hybrid funds more likely to use options or other derivatives. Venture funds are least likely to use derivatives.

Nearly two thirds of crypto funds use at least one derivative product with futures and options being the most common.



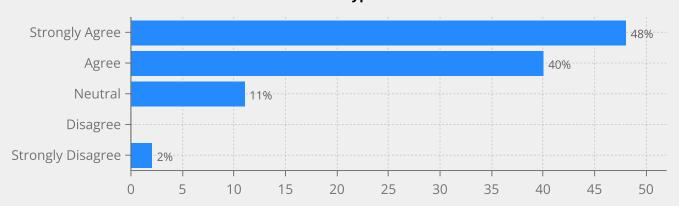
Crypto Fund Derivative Use





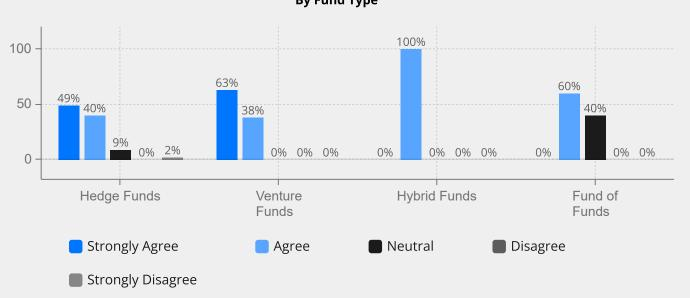
Derivatives play a vital role in investment strategies, according to most respondents. The survey results reveal that roughly 88% of crypto funds agree that derivatives and structured products are healthy components of the crypto industry. Only2% of crypto funds disagree on the benefits of these securities in the crypto industry, citing counterparty risk and the misuse of these products as the primary rationales against their usage.

Derivatives are Healthy Part of the Crypto Investment Space All Fund Types



Fund of funds are least likely to believe derivatives are healthy for the crypto investment space. This may be due to fund of funds rarely using such products (even if the funds they invest in often do)

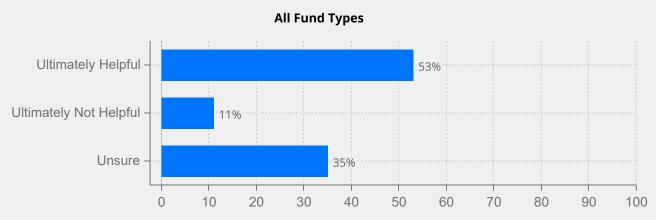
Crypto Funds View Derivatives as Healthy for Space By Fund Type





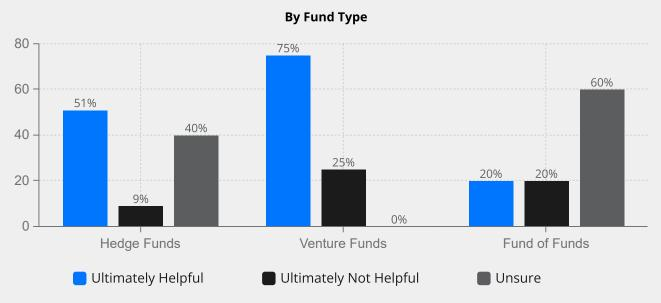
We asked respondents whether China's ban on cryptocurrency mining would be helpful or harmful to the long term success of cryptocurrencies like Bitcoin. The overwhelming majority of crypto funds believe the mining ban will ultimately be helpful.

Crypto Fund Views on Impact of China's Mining Ban on Long-Term Success of Bitcoin



While many funds remain agnostic or unsure of the long-term effects of China's ban on cryptocurrency mining, the overwhelming majority of funds expressing an opinion believe the ban will ultimately be helpful to the long-term success of Bitcoin. Venture funds were most likely to think the ban would be helpful, but also most likely to see it as unhelpful.

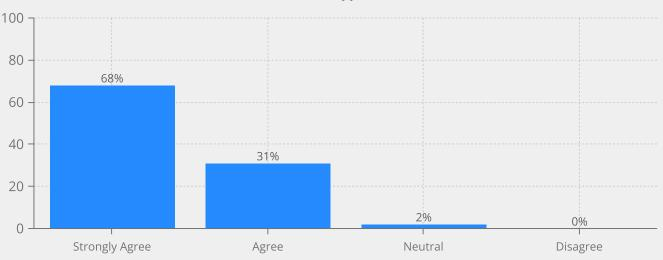
Crypto Fund Views on Impact of China's Mining Ban on Long-Term Success of Bitcoin





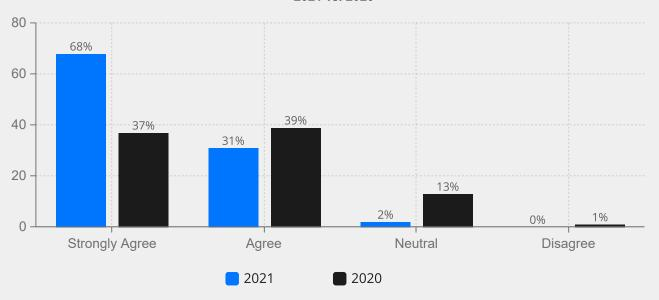
The results concerning institutional interest in cryptocurrencies are largely consistent across crypto fund types - nearly all crypto funds agree that institutional interest in crypto investments increased in the first half of 2021.

Institutional Interest in Crypto Investments Has Increased in H1 2021? All Fund Types



Compared with the same question last year, crypto funds were significantly more likely to report an increase in institutional interest in 2021.

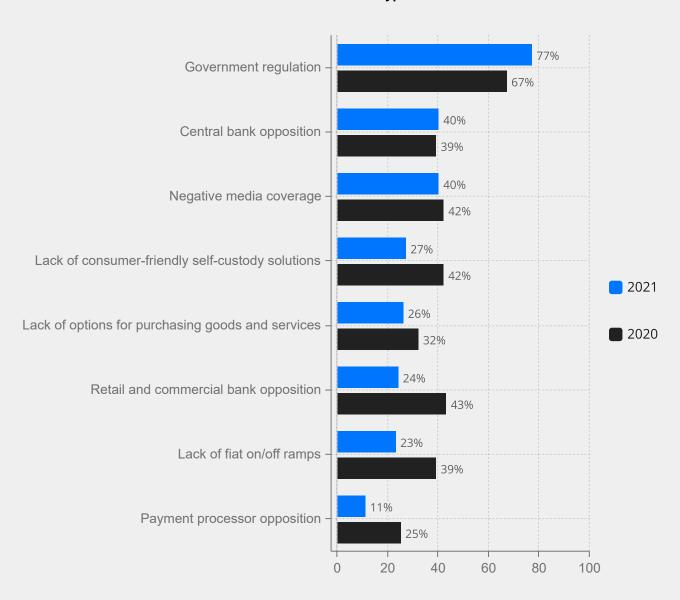
Crypto Funds Believe Institutional Interest in Crypto Increased in First Half of Year 2021 vs. 2020





While crypto investors believe that institutional interest has and will continue to increase in 2021, there are several obstacles that continue to prevent the widespread adoption of cryptocurrencies.

Crypto Fund Views of Top Obstacles to Widespread Crypto Adoption All Fund Types



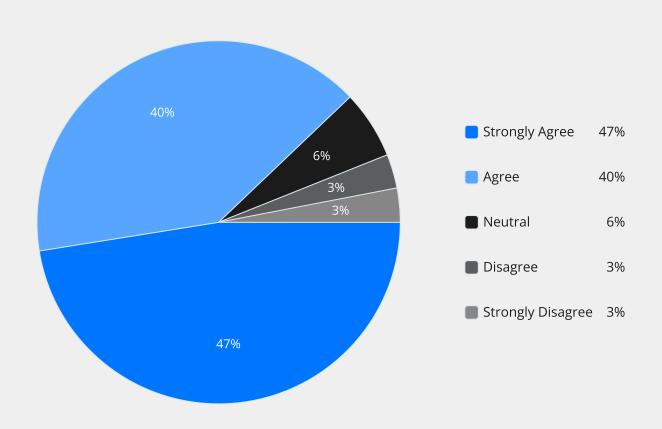
Crypto funds continue to report that government regulation is the largest obstacle to widespread adoption of cryptocurrencies.



A question on the role of increased money supply and inflation expectations in shaping crypto adoption, particularly as a store of value, was added to our survey for 2021. 87% of funds believe such increases will drive adoption while only 4% disagree.

Though not shown above, there was no disagreement from funds based in Europe/Other. Funds based in Asia were somewhat more likely to disagree.

Crypto Funds Agree Increases in Money Supply and Inflation will Drive Crypto Adoption All Fund Types





Thank you to the more than 60 crypto fund respondents that completed our survey including:

































































Altana Digital Currency Fund

ARCA

Astronaut Capital

Baekdu Technologies

Belton Capital

Bitrock Capital Partners, LP

BKCoin Capital

Blockchain Coinvestors

Blockchain Strategies Fund

Blockforce Capital

Bohr Arbitrage Crypto Fund

Cambrian Asset Management

CityBlock Capital

Coincident Capital

Crypto Fund AG

DFi Labs

Digital Capital Management

Galois Capital

Hartmann Capital

Icoinic Algorithmic Fund

Kenetic

Lavaliere Capital Management

Leonidas Cryptocurrency Fund

Liberty Bitcoin Fund

Liquibit USD Market Neutral Arbitrage Fund

M31 Capital

MaiCapital - Blockchain Opportunity Fund

MVPQ Limited

NamNar Alternatives fund lp

ODIN88 Elite Crypto Fund

Off the Chain LP

Permian Capital Fund, LP

ProChain Capital

Protein Capital Fund

Proxima Investments

Pure Crypto LP

Pythagoras Investment Management LLC

Rivemont Crypto Fund

S2F CAPITAL LP

Smart Index Crypto Fund Limited

Stylus Capital

Tally Capital

The Bitcoin Fund (TSX:QBTC)

Tradecraft Crypto Asset Fund

Waterdrip Capital



About the Report

About Crypto Fund Research:

Crypto Fund Research is an independent research firm founded in 2017. The firm focuses exclusively on crypto funds, including crypto hedge funds, venture capital funds, hybrid funds, index funds, fund of funds, and managed accounts. Crypto Fund Research provides a variety of free research and market intelligence, maintains the CFR Crypto Fund Index, and provides the largest and most comprehensive <u>database of crypto fund performance</u>.

For partnership opportunities, or to be included in our next survey, please contact us at institutional(at)cryptofundresearch.com

The content contained in this report is for general information purposes only and should not be used as a substitute for consultation with professional advisors. Material is provided for informational purposes only and should not be construed as investment advice or an offer or solicitation to buy or sell securities. The material is not intended to be used as a general guide to investing, or as a source of any specific investment recommendations, and makes no implied or express recommendations concerning the manner in which any client's account should or would be handled, as appropriate investment strategies depend upon the client's investment objectives. Data may be subject to revision.

© 2021 Crypto Fund Research