2023 Q2 Crypto Fund Quarterly Report



Record vertex-share (second and second relations) and their associated. They prepared research in calculated in the deviced control responses, percentage self-ball taccents. Their responses, percentage self-ball travels they response segmentation or settings for percent registeries.

States a super-

a approximate pression approximate pression approximate

Growth.

- = 24.7050 = 86.560 0.650
- 47.0540 + 57.030 801.5
- ▲ 676070 ▲ 5.7540 0.000
- 1 SL/080 107545 1051



Table of Contents

| Introduction | 3 |
|---|----|
| Chapter 1: Crypto Fund Industry Overview | 4 |
| Chapter 2: Crypto Fund Performance Data and Metrics | 12 |
| Chapter 3: Crypto Fund Survey Results | 18 |
| About the Report | 27 |

Introduction

Crypto Fund Quarterly Report Q2 2023

Purpose

Crypto Fund Research's quarterly crypto fund reports provide a snapshot of the industry at quarter's end, as well as a detailed look at industry trends across time. We hope the quantitative data and related insights provided by these reports play a positive role in continuing to improve the crypto fund industry's transparency and provide useful metrics for crypto funds and other participants to benchmark their growth, operations, and best-practices.

In the interest of providing the broadest possible coverage, the report covers crypto hedge funds, venture funds, hybrid funds, private equity funds, fund of funds, and passive funds. Where not otherwise noted, the term "crypto fund" is used in a manner inclusive of this wide variety of fund types.

Market Overview

As of the end of Q2, 2023 there were more than 875 crypto funds across the globe with primary offices in more than 80 countries. While new funds continued to launch, this was largely offset by several fund closures.

After a strong start to the year for Q1, crypto funds lost about 2% in Q2.

In the News

The Bad

- SEC accuses Binance of mishandling customer funds
- Crypto hedge fund Arca laid 30% of its staff amidst regulatory uncertainty

The Good

- Speculation was rampant that Blackrock's proposed Bitcoin ETF could be approved
- Franklin Templeton launched the first U.S. registered mutual fund on a blockchain

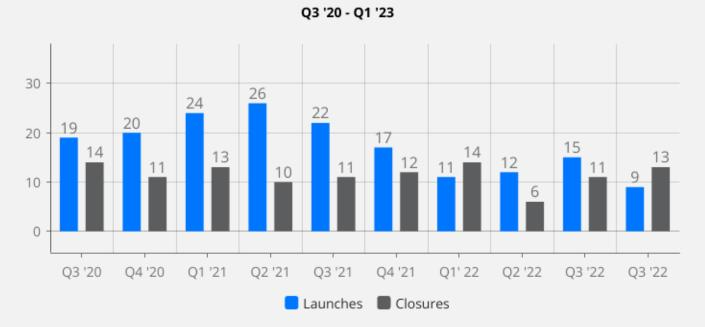


Crypto Fund Industry Overview



The pace of new fund launches remained weak in Q1 and closures exceeded new fund launches for the first time since Q1, 2022.

Crypto Fund Launches vs. Closures



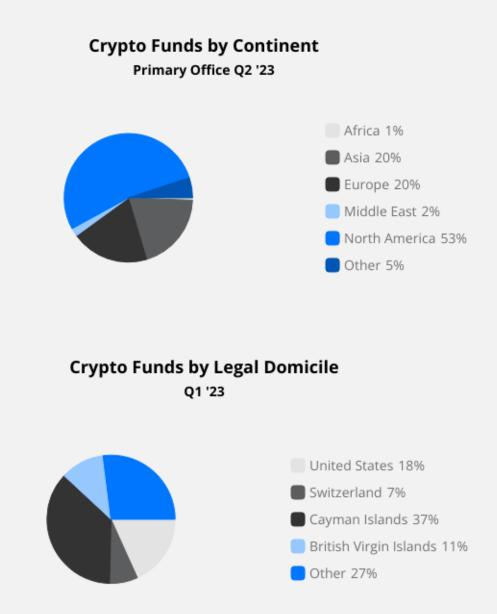
Crypto Fund Industry Overview

Just over half of all crypto funds are based in North America - most in the US. Europe and Asia are each home to around 20% of funds.

However, it's important to note that crypto funds tend to be more likely to have "distributed" workforces than traditional funds.

A 2022 <u>survey of crypto</u> <u>funds</u> by Crypto Fund Research found that rather than maintaining one or more physical offices, 34% of funds do not rely on a physical office and instead have employees working from home or other locations around the world.

While a slight majority of crypto funds have a primary office location in the US, less than 20% are

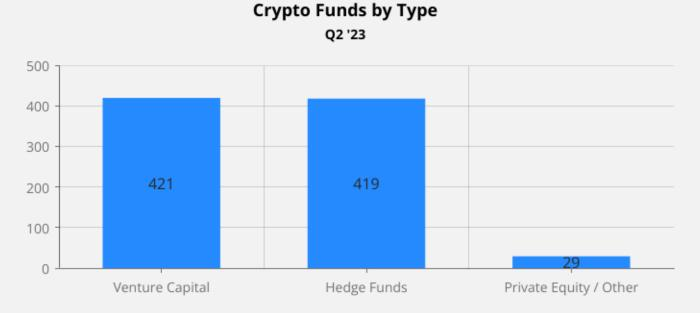


technically domiciled there (as a Delaware company, for example). For a variety of tax, legal, and regulatory reasons, the Cayman Islands and the British Virgin Islands are the predominant offshore legal domiciles for crypto funds. Together these offshore locales are the domicile for 47% of crypto funds. This is relatively consistent with studies of traditional hedge funds that have found about one third are domiciled offshore with only 20% domiciled in the US.

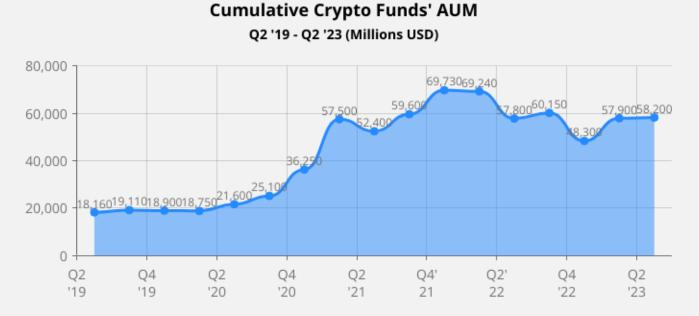


Crypto Fund Industry Overview

A plurality of crypto funds can be broadly categorized as venture funds, followed closely by crypto hedge funds.



Crypto fund assets under management (AUM)remained mostly unchanged in Q2



Crypto Fund Industry Overview

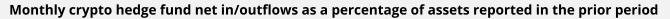
Crypto fund flows are an important indicator of investor sentiment. They are the net of new investor subscriptions and redemptions and are calculated independently of changes in the performance of funds' underlying assets.

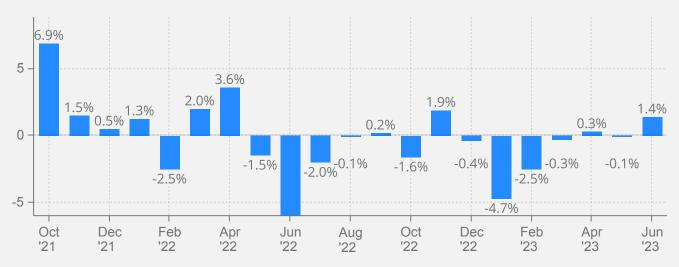


Crypto Fund Net Flows Monthly absolute net in/outflows for crypto hedge funds (\$ millions USD)

Crypto funds saw significant net inflows of over 100 million overall in Q2. These net investor inflows came despite -2% returns for funds in the quarter.

Crypto Fund Net Percentage Flows

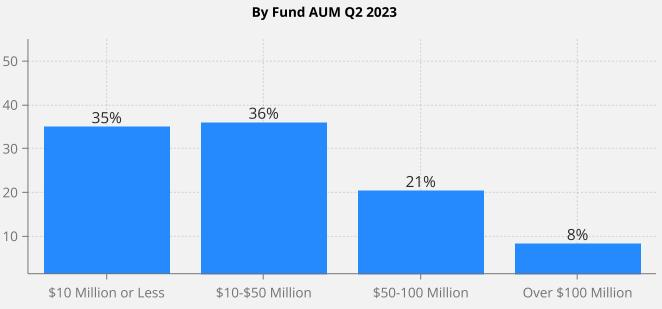






Crypto Fund Industry Overview

Though crypto fund AUM has continued to grow, assets remain highly concentrated in the hands of a couple dozen funds. However the recent trend has been one of growing size of crypto funds. This is primarily due to strong performance as well as attrition by some smaller funds. Additionally, several new funds have launched with committed capital in excess of \$100 million.



Crypto Fund Asset Size By Fund AUM 02 2023

\$58.2 Billion

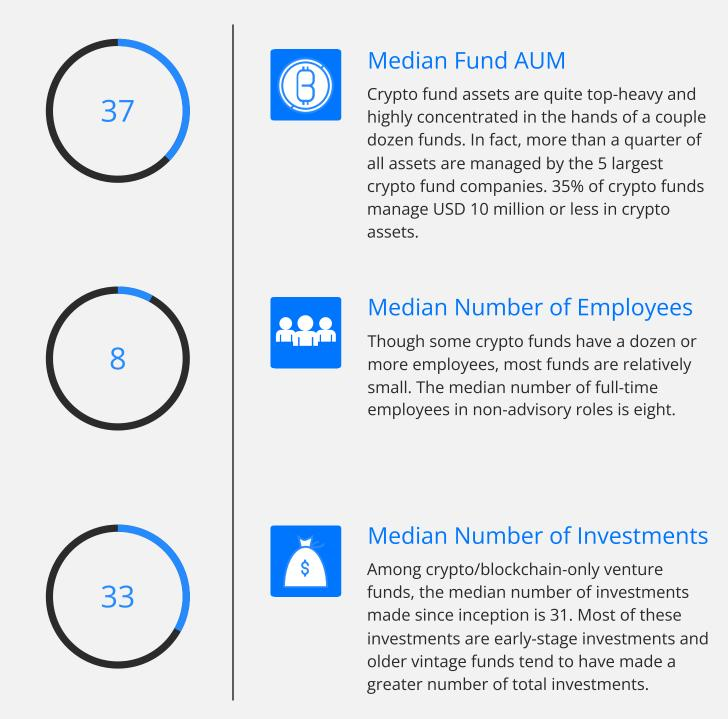
Crypto Fund Research estimates that as of the end of Q2 2023, crypto funds collectively managed approximately \$58.2 billion in assets. This includes crypto hedge funds, venture funds, and index funds and represents an increase of about \$300 million over Q1.

34.6%

While most crypto funds remain relatively small, the proportion managing \$10 million or less continues to shrink as funds continue to attract new funds and grow their AUM through positive fund performance. 35% of crypto funds manage \$10 million or less. The proportion of funds managing more than \$100 million continues to grow.

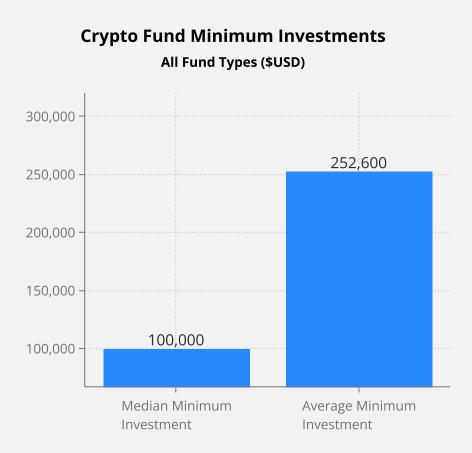
Crypto Fund Industry Overview

Due to the variation in size and vintage between crypto funds, it can be useful to look at median figures for some key operational metrics as shown below:





Crypto Fund Industry Overview



20%

20% of crypto hedge funds have a minimum investment of \$500,000 USD or more

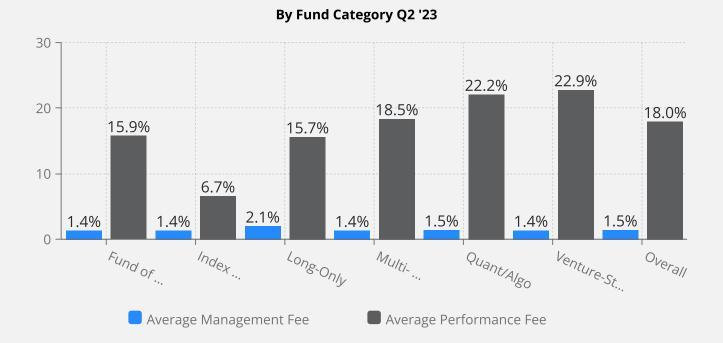
Minimum investments in crypto funds vary significantly across fund types. Crypto hedge funds and fund of funds typically have the highest minimum investment, while tokenized funds have low or non-existent minimums. Some crypto index funds also have high minimum investments.

| Fund of Funds | \$100,000 | \$180,357 |
|--------------------------|-----------|-----------|
| Hedge Fund | \$100,000 | \$257,100 |
| Index Fund | \$50,000 | \$218,750 |
| Investment Trust | \$37,500 | \$37,500 |
| Managed Account Platform | \$6,250 | \$6,250 |
| Mutual Fund Trust | \$1,000 | \$1,000 |
| Tokenized Fund | \$0 | \$5,000 |
| TOTAL | \$100,000 | \$252600 |

Charts, graphs and other figures extracted from this report for use by the media must be accompanied by a statement identifying Crypto Fund

Research as the publisher along with a link to this report.

Crypto Fund Industry Overview



Crypto Fund Average Fees

A 2% management fee and 20% incentive/performance fee (2/20) is the most common fee structure among crypto funds. However, the average fees across all funds tend to be lower and vary slightly between fund types. Index and other passive strategies often don't charge a performance fee, while funds with more active investment strategies tend to have higher performance fees (and sometimes lower management fees).

| Fund of Funds | 15.93% | 1.39% |
|--------------------------|--------|-------|
| Index Fund / Tracker | 6.67% | 1.41% |
| Long-Only | 15.68% | 2.07% |
| Multi-Strategy/Other | 19.03% | 1.69% |
| Quantitative/Algorithmic | 21.88% | 1.50% |
| Venture-Style/ICOs | 22.86% | 1.43% |
| TOTAL | 18.21% | 1.65% |



Crypto Fund Performance Data and Metrics

The CFR Crypto Fund Index, which measures the mean return, net of fees, of around 200 actively managed crypto funds, returned -2% for Q2, 2023. Meanwhile, Bitcoin was up 7% for the quarter.



CFR Crypto Fund Index vs. Bitcoin

Q2 2023

-2.0%

The CFR Crypto Fund Index lost 2% in Q2, 2023, underperforming Bitcoin which gained 7%

12%

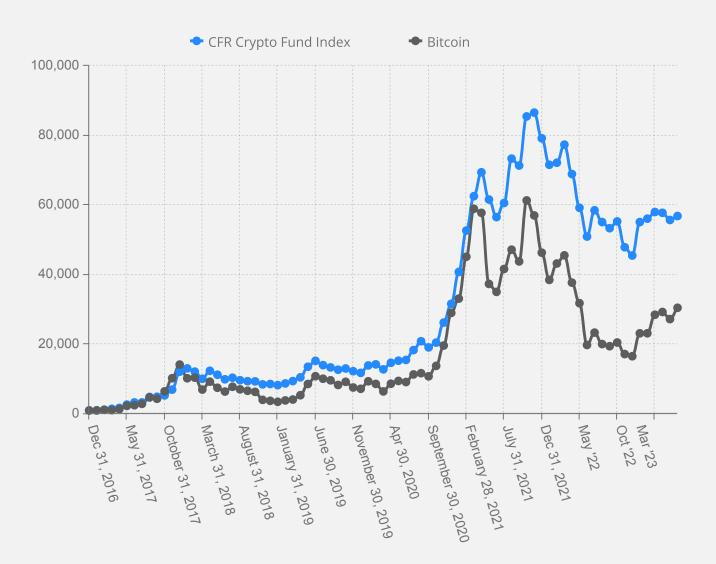
Just 12% of crypto funds had quarterly returns better than the 7% returned by Bitcoin.

For the latest results from the CFR Crypto Fund Index please visit: https://cryptofundresearch.com/cfr-crypto-fund-index/



Crypto Fund Performance Data and Metrics

Between inception in January of 2017 and the end of Q2 2023, the <u>CFR Crypto Fund Index</u>, has returned 5584%. Bitcoin is up 2947% during this same period. Much of the index's historical outperformance has occurred during bearish or choppy market conditions..



CFR Crypto Fund Index vs. Bitcoin December 31, 2016 - June 30, 2023

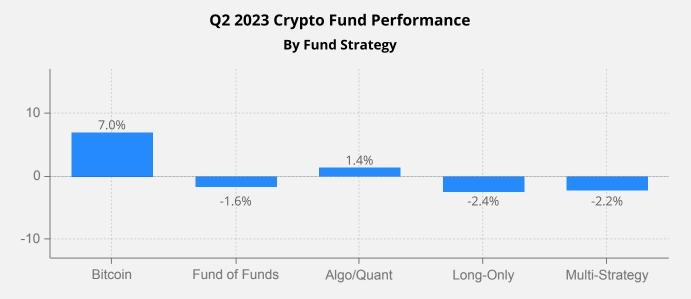
For more information on the CFR Crypto Fund Index, including methodology, monthly returns, and other performance metrics, please visit <u>https://cryptofundresearch.com/cfr-crypto-fund-index/</u>

Charts, graphs and other figures extracted from this report for use by the media must be accompanied by a statement identifying Crypto Fund Research as the publisher along with a link to this report.

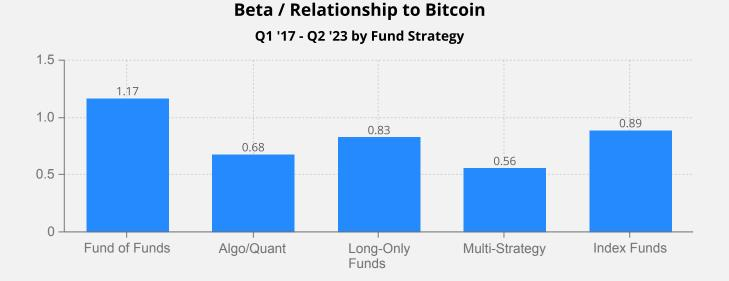
FR Crypto Fund Index vs. Bitcoir

Crypto Fund Performance Data and Metrics

Crypto funds lost 2% in Q2, 2023. Only quantitative funds posted positive returns for the quarter.

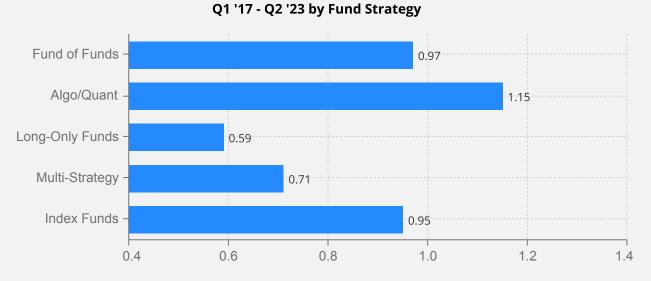


Beta is used in traditional finance to measure market based risk and, by using Bitcoin as a proxy for market returns, allows us to determine how much of a given fund strategy's returns could be simply due to market exposure to Bitcoin. Fund of funds tend to have the highest beta, while quantitative and multi-strategy funds tend to have the lowest.



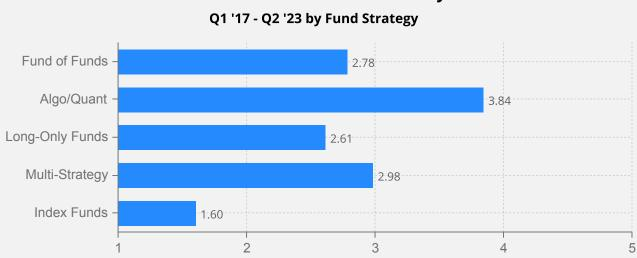
Crypto Fund Performance Data and Metrics

"Skew" captures the shape of the distribution of returns and can be defined as the extent to which returns vary from a normal distribution. Most crypto fund strategies demonstrate a positive skew, or a longer of fatter tail on the right. It's important to keep in mind that the accuracy of skew calculations depend on large quantities of return data, which are not necessarily available for most crypto funds.



Median Skew Across Fund Style

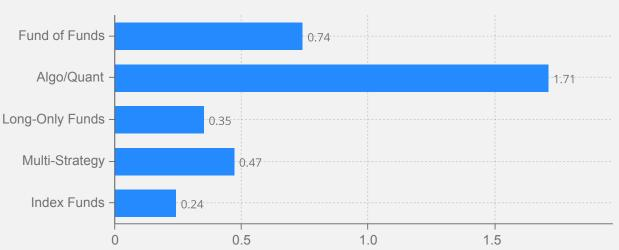
Like skew, kurtosis is a measure of returns relative to a normal distribution. Kurtosis measures the size of extreme returns compared to a normal distribution of returns with a positive kurtosis captures the size of these extreme returns. The kurtosis of a normal distribution is 3.



Median Kurtosis Across Fund Style

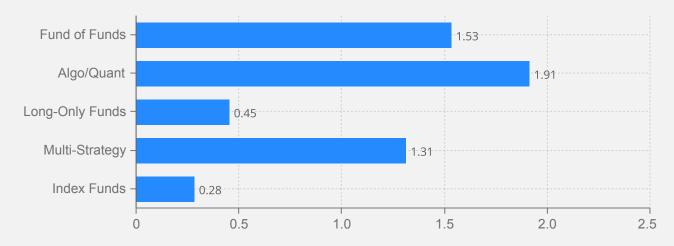
Crypto Fund Performance Data and Metrics

The Sharpe Ratio is a performance metric often used by investors to help them better understand the relationship between risk and returns of an investment. When comparing like investments, a higher Sharpe Ratio may indicate a better return relative to the amount of risk taken. Sharpe Ratio's can use either arithmetic or geometric returns. We use geometric returns in our calculation below.



Median Sharpe Ratio Across Fund Style Q1 '17 - Q2 '23 by Fund Strategy

Like the Sharpe Ratio, the Sortino Ratio helps investors understand the relationship between risk and returns of an investment. However, the Sortino Ratio focuses solely on the risk (standard deviation) or negative returns. By using only negative returns, the Sortino Ratio can help investors identify bad/downside risk, while ignoring good/upside risk.



Median Sortino Ratio Across Fund Style Q1 '17 - Q2 '23 by Fund Strategy

Crypto Fund Performance Data and Metrics

Q2 '23 Crypto Fund Research Performance Awards

Crypto Fund Research tracks the performance of more than 250 crypto funds - primarily crypto hedge funds, fund of funds, and hybrid funds. At the end of each quarter and year, we announce awards for the top performing funds in each period, net of fees.

Below are the Crypto Fund Research Performance Award winners for Q2, 2023:



Top Performing Crypto Funds Overall, Q2 2023

Top Performing Crypto Funds by Strategy, Q2 2023

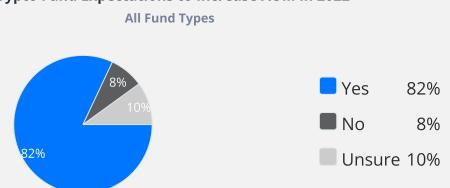


For additional award winners please visit: <u>https://cryptofundresearch.com/crypto-fund-</u> <u>performance-awards/</u>



Crypto Fund Survey

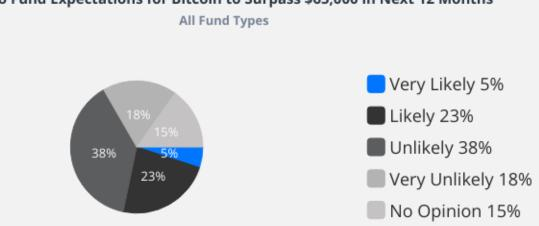
A recent survey of over 60 crypto funds was conducted to gauge investor sentiment and provide further insight into the crypto industry. The survey covers crypto venture funds, hedge funds, hybrid funds, index funds, and fund of funds and was conducted between July 12 and August 23, 2022. Full survey results here: <u>https://cryptofundresearch.com/2022-crypto-fund-survey/</u>



Crypto Fund Expectations to Increase AUM in 2022

Crypto Fund assets under management (AUM), despite a few setbacks, have continued to grow and exceeded \$60 billion at the time of this survey in Q3 2022. It may therefore come as no surprise that most crypto funds anticipate growing AUM in 2022. However, unlike in our 2022 survey where virtually all funds expected to grow their AUM, 82% of funds surveyed expected to grow AUM in 2023.

28% of crypto funds think its likely or very likely that Bitcoin will surpass its all-time-high price of approximately \$64,000 USD in the next 12 months (this is more than double the average price during the period in which the 2022 survey was conducted). Crypto funds are significantly more bearish than in 2021 when over 70% thought Bitcoin would more than double over the following 12 months.

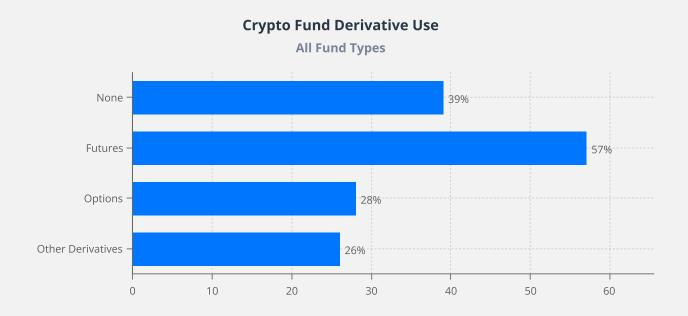


Crypto Fund Expectations for Bitcoin to Surpass \$65,000 in Next 12 Months



Crypto Fund Survey (cont.)

The majority of crypto hedge funds and hybrid funds use some sort of derivative product either for risk management, leveraged exposure, or other purpose. About two thirds of both crypto hedge funds and hybrid funds use derivatives, with hedge funds more likely to use futures and hybrid funds more likely to use options or other derivatives. Venture funds are least likely to use derivatives.

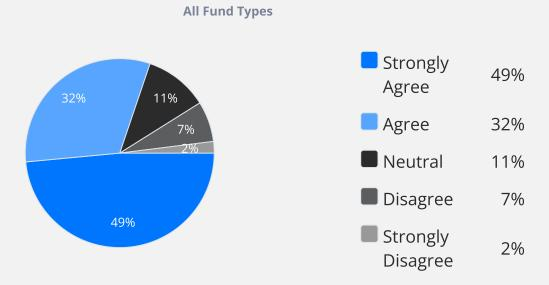




CRYPTO FUND

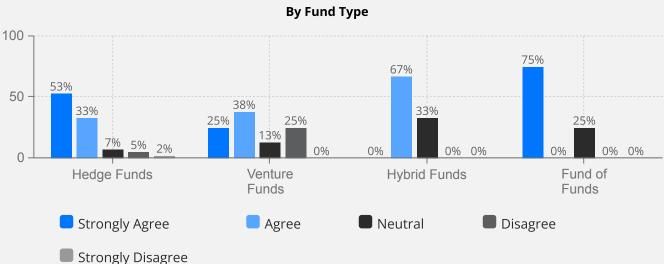
Crypto Fund Survey (cont.)

Derivatives play a vital role in investment strategies, according to most respondents. The survey results reveal that roughly 81% of crypto funds agree that derivatives and structured products are healthy components of the crypto industry. Only 9% of crypto funds disagree on the benefits of these securities in the crypto industry, citing counterparty risk and the misuse of these products as the primary rationales against their usage.



Crypto Funds View Derivatives as Healthy for Space

Venture funds are least likely to believe derivatives are healthy for the crypto investment space. Venture funds are also the least likely to use derivatives.

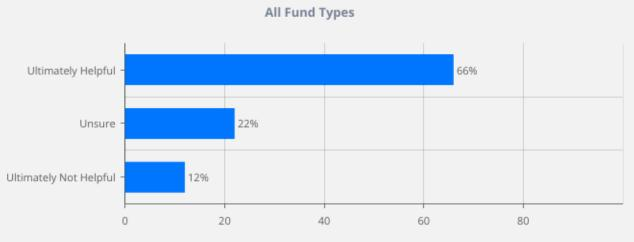


Crypto Funds View Derivatives as Healthy for Space

Crypto Fund Survey (cont.)

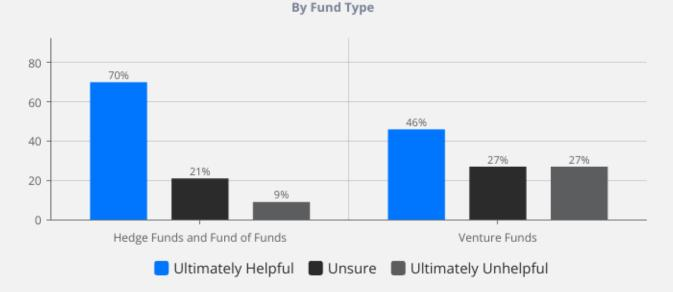
In light of various issues in 2022 with regards to DeFi, stablecoins, exchange risk and the like, we asked crypto funds if increased regulation would ultimately be helpful to increasing investor confidence in the crypto the space. About two thirds of funds felt greater regulation would be helpful.

Would Greater Regulation Ultimately be Helpful to Increasing Investor Confidence in the Space?



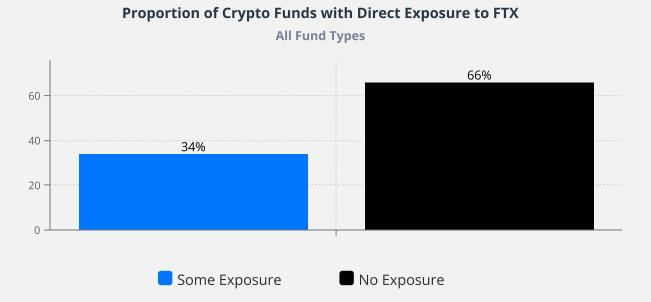
Hedge funds and fund of funds were more likely than venture funds to think regulation would be helpful to building investor confidence. In fact, venture funds were three times as likely as other funds to think increased regulation would be unhelpful or harmful.

Would Greater Regulation Ultimately be Helpful to Increasing Investor Confidence in the Space?

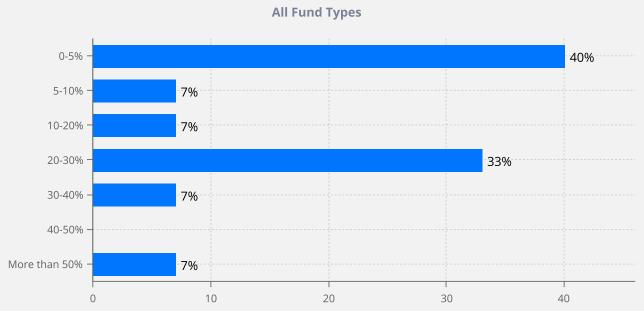


Crypto Fund Survey (cont.)

Though the 2022 survey was conducted before the collapse of FTX, we followed up with funds to better understand the impact and potential fallout. The full results of the FTX Fallout Survey can be found here: <u>https://cryptofundresearch.com/ftx-crypto-funds-report/</u>



Just over a third of funds reported having some direct exposure to FTX or its subsidiaries. However, among the funds reporting some exposure, that exposure was generally modest. More than half of exposed funds had less than 20% of their assets directly exposed.



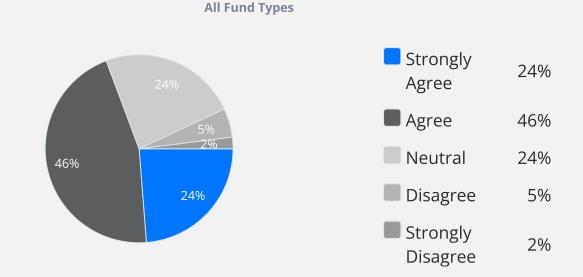
Percentage of Assets (AUM) Exposed to FTX Among Funds Reporting Some Exposure



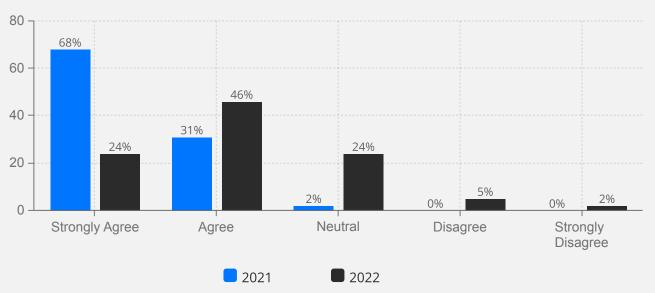
Crypto Fund Survey (cont.)

Despite the various setbacks and scandals, 70% of crypto funds reported that institutional interest in crypto increased during the first half of 2022. However, this is down from 2021 when nearly all funds felt institutional interest had increased.

Crypto Funds Believe Institutional Interest in Crypto Increased in H1 2022

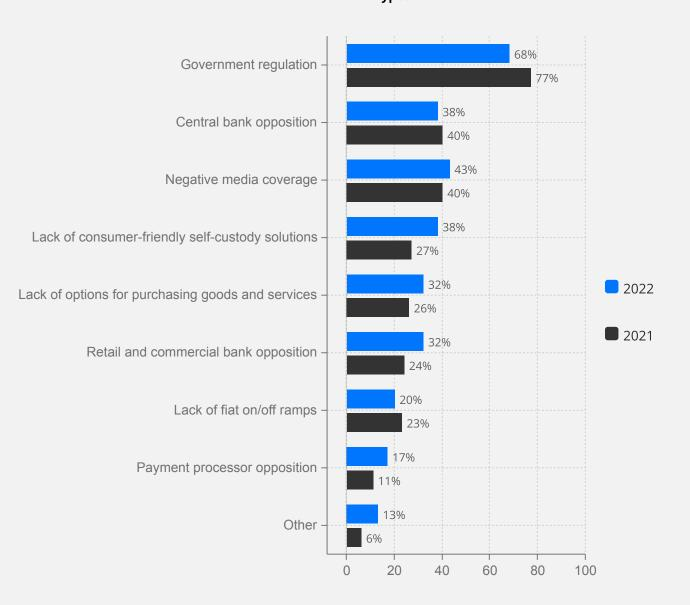


Crypto Funds Believe Institutional Interest in Crypto Increased in First Half of Year 2022 vs. 2021



Crypto Fund Survey (cont.)

While crypto investors believe that institutional interest has and will continue to increase in 2022, they believe there are several obstacles that continue to prevent the widespread adoption of cryptocurrencies.



Crypto Fund Views of Top Obstacles to Widespread Crypto Adoption All Fund Types

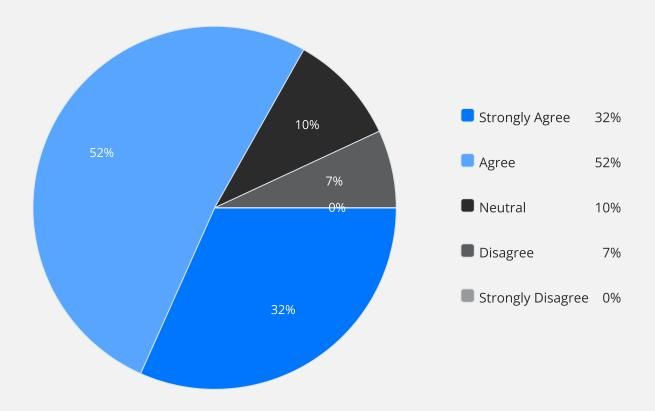
Crypto funds continue to report that government regulation is the largest obstacle to widespread adoption of cryptocurrencies.

Crypto Fund Survey (cont.)

A question on the role of increased money supply and inflation expectations in shaping crypto adoption, particularly as a store of value, was added to our survey for 2021. In 2022, 84% of funds agreed with this assertion, compared with 87% of fund in 2021.

Though not shown above, there was no disagreement from funds based in Europe/Other. Funds based in Asia were somewhat more likely to disagree.

Crypto Funds Agree Increases in Money Supply and Inflation will Drive Crypto Adoption All Fund Types





Crypto Fund Survey (cont.)

Thank you to the more than 60 crypto fund respondents that completed our survey including:



Altana Digital Currency Fund ARCA Astronaut Capital Baekdu Technologies **Belton** Capital Bitrock Capital Partners, LP **BKCoin Capital** Blockchain Coinvestors **Blockchain Strategies Fund Blockforce** Capital Bohr Arbitrage Crypto Fund **Cambrian Asset Management CityBlock** Capital **Coincident Capital** Crypto Fund AG DFi Labs **Digital Capital Management** Galois Capital Hartmann Capital Icoinic Algorithmic Fund Kenetic Lavaliere Capital Management Leonidas Cryptocurrency Fund Liberty Bitcoin Fund Liquibit USD Market Neutral Arbitrage Fund M31 Capital MaiCapital - Blockchain Opportunity Fund **MVPQ** Limited NamNar Alternatives fund lp **ODIN88 Elite Crypto Fund** Off the Chain LP Permian Capital Fund, LP ProChain Capital **Protein Capital Fund** Proxima Investments Pure Crypto LP Pythagoras Investment Management LLC **Rivemont Crypto Fund** S2F CAPITAL LP Smart Index Crypto Fund Limited Stylus Capital Tally Capital The Bitcoin Fund (TSX:QBTC) Tradecraft Crypto Asset Fund Waterdrip Capital



About the Report

About Crypto Fund Research:

Crypto Fund Research is an independent research firm founded in 2017. The firm focuses exclusively on crypto funds, including crypto hedge funds, venture capital funds, hybrid funds, index funds, fund of funds, and managed accounts. Crypto Fund Research provides a variety of free research and market intelligence, maintains the CFR Crypto Fund Index, and provides the largest and most comprehensive <u>database of crypto fund performance</u>.

For partnership opportunities, or to be included in our next survey, please contact us at institutional(at)cryptofundresearch.com

The content contained in this report is for general information purposes only and should not be used as a substitute for consultation with professional advisors. Material is provided for informational purposes only and should not be construed as investment advice or an offer or solicitation to buy or sell securities. The material is not intended to be used as a general guide to investing, or as a source of any specific investment recommendations, and makes no implied or express recommendations concerning the manner in which any client's account should or would be handled, as appropriate investment strategies depend upon the client's investment objectives. Data may be subject to revision.

© 2023 Crypto Fund Research